CHARLET EPA-EPC-EPF

Wire rope snatch blocks for material handling and man riding

ref.: T 6121FR

rev.:

date: July 2014 page: 1/5

Applications

EPA/EPC/EPE/EPF/EPL pulleys are designed for man riding applications.

They are in conformity with EN 1808.

They can also be used for material lifting.

These pulleys are mainly designed for temporary cable lifting or pulling applications, when quick installation and/or removal of the pulley is necessary.

They can be fixed to a mobile or fixed anchorage point having the required WLL.

They are compatible with TRACTEL hoists.

Shaves are made of black polyamide and flanges of S690Q steel.

Colors: yellow / red / black.

The new version has a new protection casing.

This casing has now two functions:

- Protection of hand and fingers against trapping in the pulley groove, as required by EN 1808
- Stop detection limit for equipped hoists. Stop detection is a requirement of EN 1808 for man riding installations.

The casings' geometry allows using the pulley as opening pulley and facilitating wire-rope positioning.

The EPC and EPF pulleys are equipped with a safety locking hook.

The EPE and EPL pulleys are equipped with a hook with safety latch

EPC	EPE	EPA
EPF	EPL	



CHARLET EPA-EPC-EPF

Wire rope snatch blocks for material handling and man riding

ref.: T 6121FR

rev.: 9

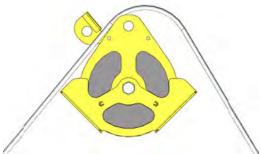
date:

page:

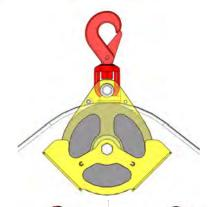
July 2014 2 / 5

Installation

The pulley's new design allows for easier installation.



1. Remove the axis, shift the brace and install the cable.



2. Put the brace back in place; place the axis (and the hook if the pulley is equipped with a hook).



3. Fit the cable inside the carter through the opening. (This operation can also be done before re-installing the axis)

Technical characteristics

- Ultimate load is 4 times the working load limit (WLL).
- The EP snatch block have been designed according the FEM 87 and EN 1808 regulations
- The EP snatch block comes with a polyamide (PA6G) sheave and a steel body (S690 Q)



CHARLET EPA-EPC-EPF

Wire rope snatch blocks for material handling and man riding

ref.: T 6121FR

rev.: 9

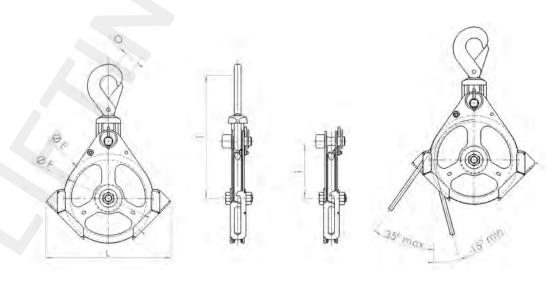
date: July 2014 page: 3 / 5

Dimensional characteristics

EP Pulleys exist in three models, with three different anchoring systems:

- EPA equipped with an axis for reduced space installation;
- EPC equipped with a swivel safety locking hook;
- EPE equipped with a swivel hook with safety latch
- EPF equipped with a fixed safety locking hook
- EPL equipped with a fixed hook with safety latch

				Sheave		Height	Width	Opening	Weight	Motorised application Manual application			ual application
I Reference I .	Group code	WLL	Bottom of groove Ø	Outside Ø	Cable					tirak™	Cable	A:f	
		couc		F	Е	I	L	0		С	examples	С	tirfor® examples
EPC1.6-8/9 EPE1.6-8/9	/II /II	192769 192899	1,6 t	171 mm	198 mm	252 mm	280 mm	34 mm	3,7 kg	8 mm	X3xxP XA300P X4xxP X5xxP XA500P	9 mm	TU-6P
EPF1.6-8/9		192779				243 mm		34 mm	3,5 kg				
EPL1.6-8/9	/II	192909				243 111111		34 IIIII 3,3 Kg		L5xxP X8xxP			
EPA1.6-8/9	/II	192789				117 mm	/ /		2,9 kg		XA820P		
EPC2.4-10/12	/II	192799				323 mm	X		6.41	5			
EPE2.4-10/12	/II	192919						43 mm 6.4 kg	6.4 kg				
EPF2.4-10/12	/II	192809	2,4 t	196 mm	219,5 mm	0.70	320 mm	40	5.01	10 mm	X10xxP XA1030P	12 mm	TU-12P
EPL2.4-10/12	/II	192929				272 mm		43 mm 5,9 kg	5,9 kg				
EPA2.4-10/12	/II	192819				138 mm			5 kg				
EPC4.8-14/16	/II	192829	-	277,4 mm	310,7 mm	416 mm	450 mm	47 mm 14.8		14 mm	X20xxP	16 mm	TU-24P
EPE4.8-14/16	/II	192939							14.8 kg				
EPF4.8-14/16	/II	192839											
EPL4.8-14/16	/II	192949				355 mm		47 mm	14.1 kg				
EPA4.8-14/16	/II	192849			182 mm			12.2 kg					







Wire rope snatch blocks for material handling and man riding

ref.: T 6121FR

rev.:

date : July 2014 page : 4 / 5

Safety warnings

- Strictly forbidden to either be under or to walk under the load.
- Never use this block for a load exceeding its Working Load Limit (WLL). The WLL is written on the block. Shock loading or specific conditions must also be taken into consideration when determining the product to be used.
- The block should be regularly inspected (priory checking: parts correctly assembled, no excessive movement, no excessive wearing or corrosion, no deformation, no weld corrosion or cracking, free rotation of the sheave).
- Prior to using the block, check for proper position and locking of the axles. Threaded axle head should be visible after application of nuts.
- Never use a block with a hook (EPF, EPE, EPL or EPC) as head fitting without ensuring that the safety latch is correctly operated and in good condition.
- For lifting operations, the user must refer to the safety rules and regulations applicable to this use.

Maximal effort applied on the head fitting of the block

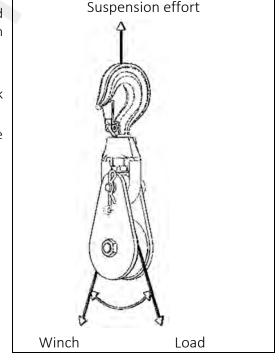
The maximal effort applied on the suspension depends on the load and on the α angle formed between the fall of the load and the fall on which this effort is applied.

The resultant value:

- Must be strictly lower than the working load limit of the block and
- Must be strictly lower than the resistance of the anchorage point where the block is fitted

Please refer to the table and sketch hereunder indicated:

α angle	Effort applied on the suspension
0°	Winch WLL x 2
15°	Winch WLL x 1.98
30°	Winch WLL x 1.95
45°	Winch WLL x 1.85
60°	Winch WLL x 1.73
90°	Winch WLL x 1.41
120°	Winch WLL x 1
150°	Winch WLL x 0.52
180°	0





CHARLET EPA-EPC-EPF

Wire rope snatch blocks for material handling and man riding

ref.: T 6121FR

rev.:

date : July 2014 page : 5 / 5

Option Remote installation

It is possible to install the pulley at a distance:

- Replace the security hook by a standard hook with safety latch (EPC \rightarrow EPE, EPF \rightarrow EPL)
- Add a threaded cap in order to insert a pole (group code 106697, sold by TSAS).

This solution is sold as a kit (designation EP-MCP, group code 192969) including threaded cap, threaded pole end, screws & bolts.

When ordered along with a pulley, it is delivered installed on the pulley.



Option Limit detection stop

Depending on the type of stop limit that is being used, the gear-casing cannot always activate the limit detection stop

In this case, Tractel Solutions suggests an additional stop system which has to be installed onto the wire-rope while assembling the material.



Designation EP-BFC, group code: 192959

